LIGHTBARS

Front facing LED illuminated centre section with optional sign writing (rear facing illumination when ordered with stop, tail, indicator light)

Choose two or four LED head lightbar options

TORNADO TITAN



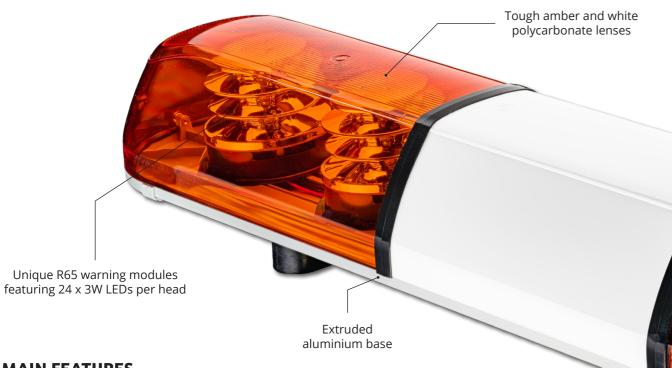


KEY POINTS





External LED alley lights upon request



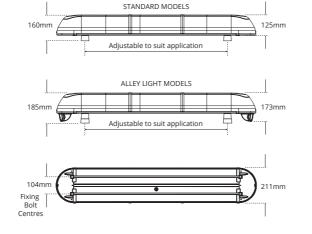
MAIN FEATURES

- Multi-voltage (10-30V)
- 2ft/610mm, 2.5ft/762mm, 3ft/915mm, 4ft/1220mm, 5ft/1524mm & 6ft/1828mm lengths available
- ECE R65 approved double flash pattern
- Amber polycarbonate lenses
- · Extruded aluminium base
- Amber or white centre sections available
- 4-bolt mounting fix / high rise feet option
- Extreme temperature reliability -30° to +50°
- 2ft magnetic model available (40mph max. speed)
- 2.5 metre multi-core cable

Components	Current Consumption @ 12V	Current Consumption @ 24V
R65 LED Module (x1)	2.0A	1.0A
Centre Illumination (x1)	0.4A	0.2A
Alley Light (x1)	0.3A	0.2A
Hazard Light (x1)	0.3A	0.2A
Stop, Tail, Indicator (x1)	0.6A	0.3A
LED Worklamp (x1)	1.0A	0.5A



CLBT162A 400mm compact lightbar also available (see page 51).



CUSTOMISE YOUR TORNADO TITAN



LED Stop, Tail, Indicator Light

Adjustable heavy duty

rubber mounting feet



100mm & 150mm 'Z' **Mounting Brackets**



Alley Lights



Opaque/Illuminated Centre & Signage



Two or Four LED **Head Options**



External LED Work Lamps



Lightbar shown: LBT484A/I

STRØLUX Mounted LED Work Light Bar

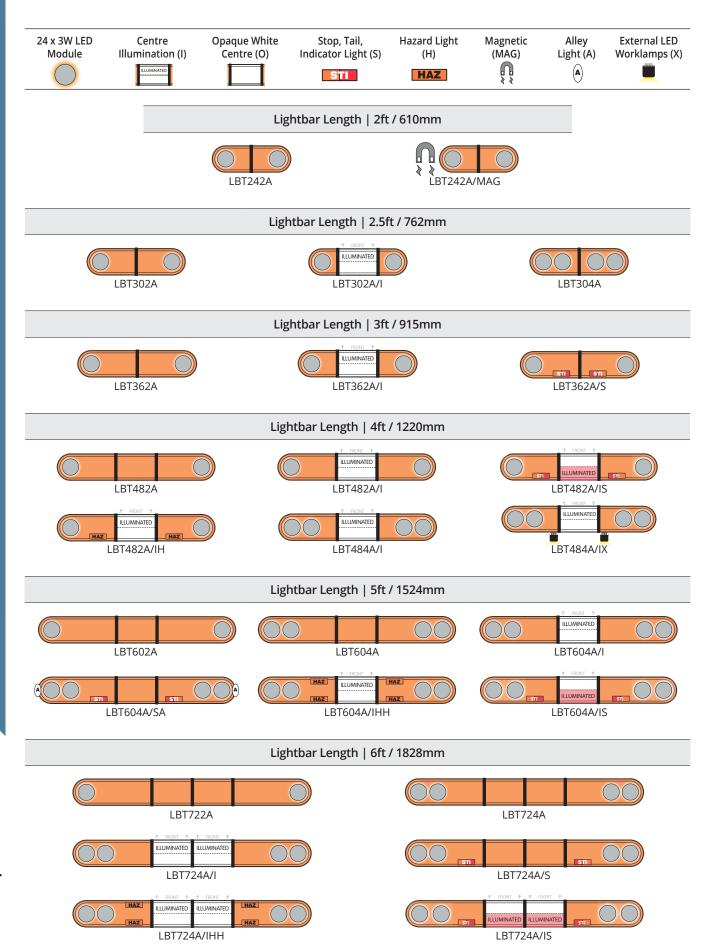


Custom Lengths Available

www.lapelec.co.uk

LIGHTBARS





Lightbar drawings for illustration purposes only.





